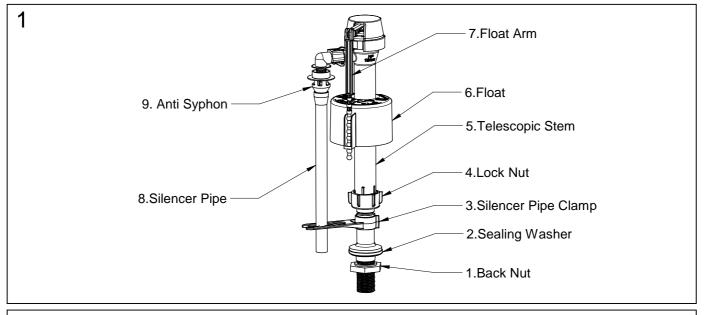
INSTALLATION INSTRUCTIONS FOR SUPAFLO INLET VALVE



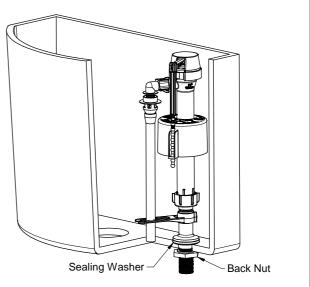
2

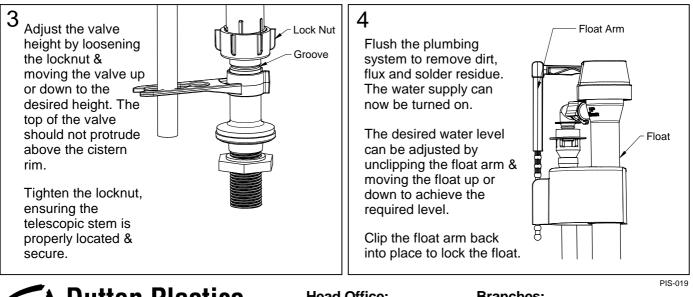
Insert valve into cistern with sealing washer on the inside of the cistern.

Do not use putty.

Position the valve, ensure the float is not in contact with the cistern & is able to move freely.

Fasten backnut but do not overtighten. Connect water supply.





Dutton Plastics ENGINEERING A Division of the Zimco Group (Pty) Ltd.

Reg. No:1947/025245/07

14 Dienst Street ,Alrode Ext 2, Alberton PO Box 145092, Bracken Gardens ,1452 Republic of South Africa

Head Office:

Branches:

Tel: 011-617-5000 Fax: 011-864-2677 Cape Town: 021-552-4460 Durban: 031-705-2533 Port Elizabeth: 041-486-3678 Website: www.duttonplastics.com